#### SERVICING MATERIALS AND SEALING COMPOUNDS

Part No.	Description	Quantity	Use
	Sealing	Compounds and	d Adhesives
D 2	Sealing compound for housings, 140 g	1	Sealing of engine and trai
<b>D</b> 3	Sealing compound for housings, 175 g	1	Sealing of engine and tran
D 10	Glazing cement, 1 kg	1	Sealing of window glasses
D 10.5	Glazing cement, 375 g	1	Sealing of window glasses
D 11	Plastic glue, 1 kg	f	For PVC foils and leathere
D 12	Universal adhesive, 1 kg	1	For sticking of sound dead rubber parts, carpeting, w

•

.

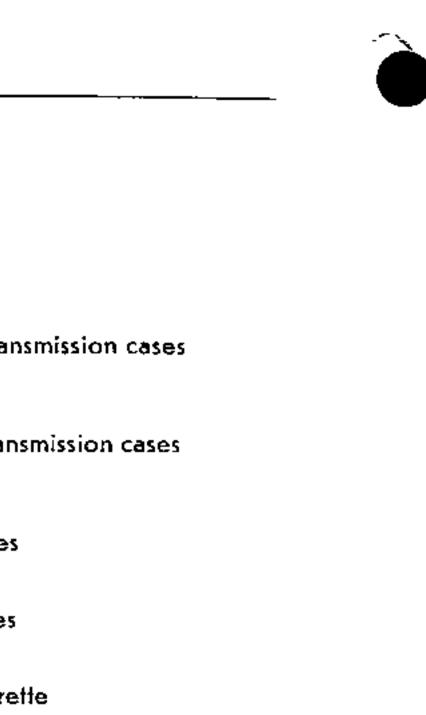
.

- D 14 Weather-resistant sealing of joints between wood, steel and plastic parts, e.g. slats on Sealing compound, 1 kg Pick-Up D 17 Sealing compound, 750 g For sealing of spot weld seams and joints in frame seal D 19 Stopping leaks, sealing between front fender (rear edge) and front quarter panel on Type 3 Plastic sealing strip, 1 roll D 20 Joint sealer, 750 g
- D 21 Rubber adhesive, 350 g Sticking rubber parts to metal

#### Brake Fluids and Pastes

•

B 1	Brake cylinder paste, 180 g	1	For fitting hydraulic brake
B 2	Genuine brake fluid, 1 liter	1	For filling hydraulic brak
83	Genuine brake fluid, 5 liters	1	For filling hydraulic brak
B 5	Genuine brake fluid, 0.25 liter	1	For filling hydraulic brake



deners, insulation, rubber parts, carpeting, upholstery filler, textiles and polyethylene foil

Application to visible joints and folds (e.g. roof members on Type 3) (paintable)

ake components

ike system

ke system

ike system

.

PARTS LIST FOR

.

t

: 7

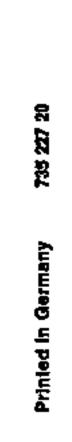
.

.

.

VW Pick-U
Divided cal
VW Transp
Divided cal
Driver's sea
VW Pick-U
VW Pick-U
Tilt and bo
VW High
Lining – Ro
Lining – Si
SP sets

.



1.1

# TRANSPORTER (SPECIAL MODELS)

	Illustration
p with double cab	59
o partition	62
orter with sliding door	61
o partition	62
t as swivel seat .	62
p with extended platform	_
p with enlarged wooden platform	
ws – Double cab	60
Roofed Delivery Van	63
oof (hardboard)	<del></del>
de panel (hardboard)	_

•

. . .


• .

•

i. 

.

÷.

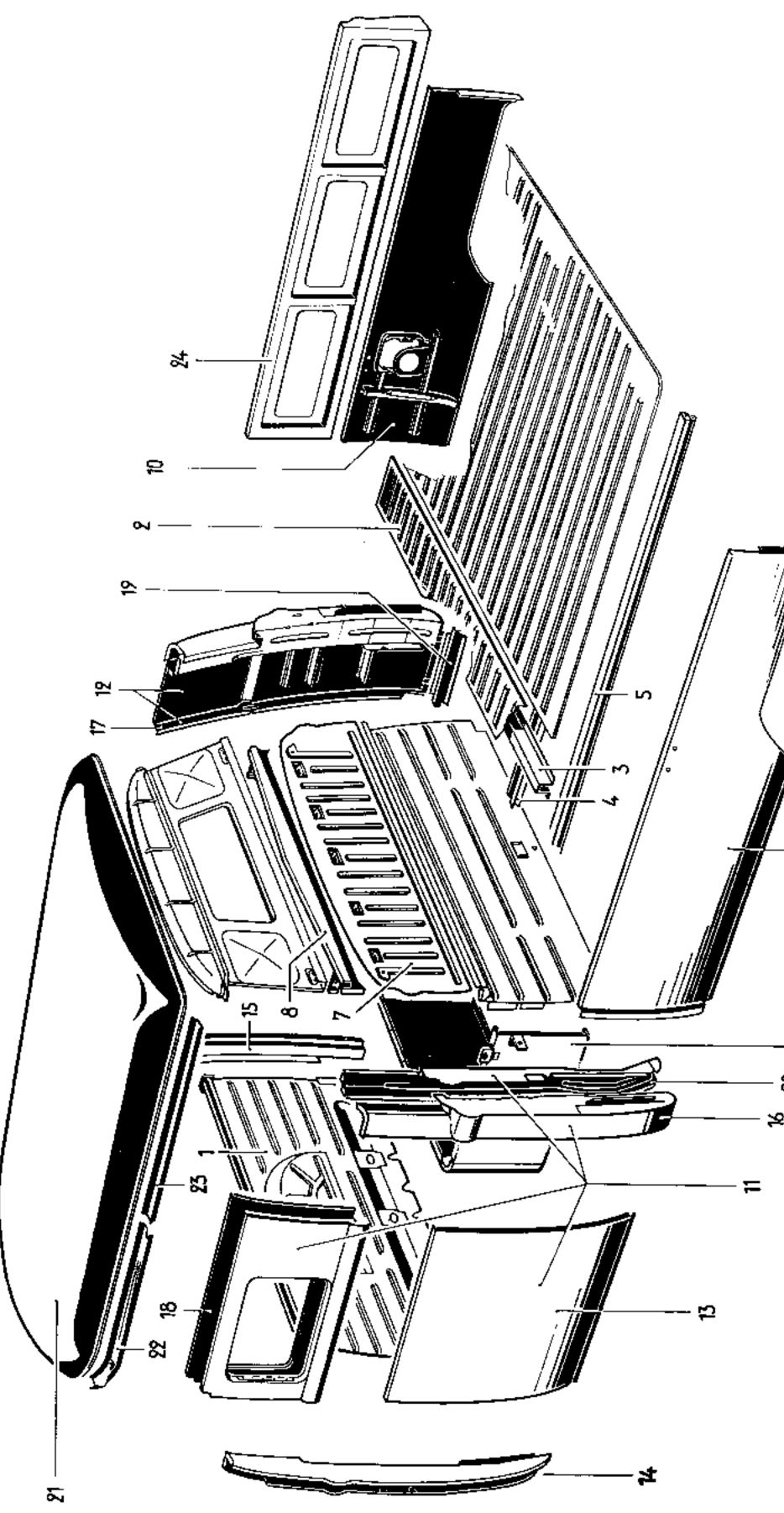




**Genuine** VW Parts

•

rigidly factory inspected



#### VW Pick-up with double cab

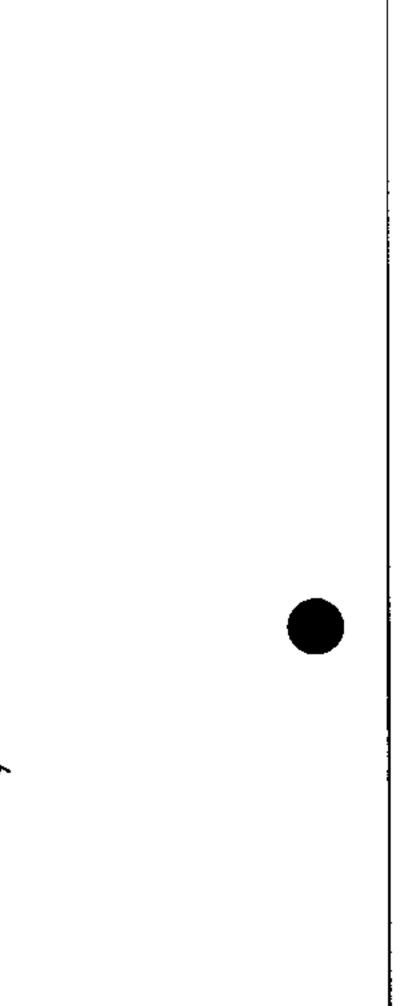
#### SPECIAL MODELS

	Key No.	Part No.	ł
۰,		· · · · · · · · · · · · · · · · · · ·	

#### VW PICK-UP WITH DOUBLE CAB M 16

			The following double cab wi
•			Up to Chassis 35 vehicles b 415969, the d Binz & Co., Lord have a wider ca
	1		Partition with s make from 2
	2	265 801 465	Floor plate, fro
	-	261 801 475	Floor plate, rea
	3	261 801 803	Cross member
	4		Side member, i make from 2
	-		Side member, make from 2
	5		Side member, make from 2
	-	-	Side member, make from 2
	6	265 801 903 C	Seat with chest
	7	261 805 431 C	Partition, cente
	8		Cross member make from 2
	-	265 809 041	Side panel, rea up to Chassi
	9	265 809 041 A	Side panel, le from Chassis
	-	265 809 041 B	Side panel, re from Chassis





#### VW Pick-up with double cab

g spare parts are for the Pick-up with which was built in Volkswagenwerk.

sis No. 397 288, as well as a further between Chassis No. 397 347 and double cabs were built by Messrs. orch/Wuertt., Germany. These vehicles cab door.

upport	1
ont (loading platform)	1
ar (loading platform)	1
– Floor	7
inner, left – Floor plate 61 801 841 B	1
inner, right – Floor plate 61 801 841 D	1
outside left – Floor 64 801 869	1
outside right – Floor	1
t for passenger compartment	1
er, front	1
– Partition	1
ar, left is No. 971 549	1
oft No. 971 550 up to 215 190 000	1
ear, left (louvres inwards) s No. 216 000 001	1



•

<b>VW</b>	Pic
-----------	-----

ey 0.	Part No.	Description	Quan- tity	Type and model	
10	265 809 042 A	Side panel, rear, right	1		
-	265 809 042 B	Side panel, rear, right (louvres inwards) from Chassis No. 216 000 001	1		
11	265 809 073	Side panel, front, left	1	265	
-	268 809 073 A	Side panel, front, left	1	267. 268	
12	265 809 074	Side panel, front, right	1	265	
-	268 809 074	Side panel, front, right	1	267, 268	
13	265 809 167	Side panel, outer, front, lower, left	1	265	
-	268 809 168	Side panel, outer, front, lower, right	1	267. 268	
-	221 809 179	Hinge – Hinged side window	2		
14	211 809 251 D	Lock pillar, left (up to Chassis No. 1 222 025 is additional required 211 837 295 E, from Chassis No. 1 222 026 up to 216 190 000 is additional required 211 837 295 D)	1	265	٠
-	214 809 251 H	Lock pillar, left (up to Chassis No. 1 222 025 is additional required 211 837 295 E, from Chassis No. 1 222 026 up to 216 190 000 is additional required 211 837 295 D)	1	267, 268	
-	211 809 252 A	Lock pillar, right up to Chassis No. 705 619	1	265	
15	211 809 252 G	Lock pillar, right from Chassis No. 705 620 (up to Chassis No. 1 222 025 is additional required 211 837 296 C, from Chassis No. 1 222 026 up to 216 190 000 is additional required 211 837 296 B)	1	265	
-	214 809 252 D	Lock piller, right (up to Chassis No. 1 222 025 is additional required 211 837 296 C, from Chassis No. 1 222 026 up to 216 190 000 is additional required 211 837 296 B)	1	<b>267</b> , 268	
16	265 809 255	Corner panel, outer for cab, rear, left	1		
-	265 809 256	Corner panel, outer for cab, rear, right	1		
17	265 809 322 A	Lock pillar – Cab door	1	265	
<u>-</u>	· <u></u>	* 			

#### ick-up with double cab

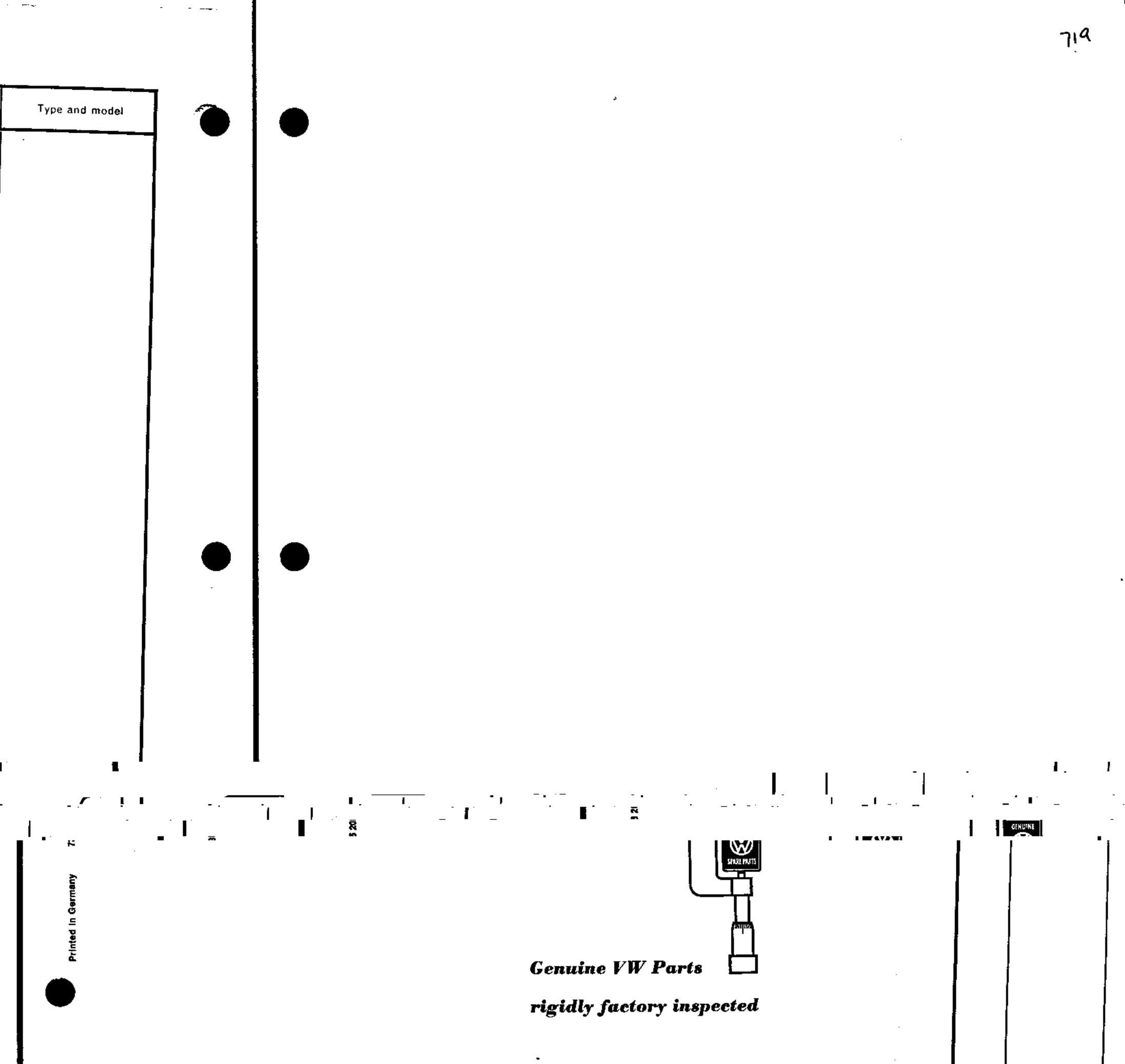
#### SPECIAL MODELS

-

	Key No.	Part No.	Description	Quan- tity	Type and model
3/64	18	265 809 403	Side panel, inner, left with window opening	1	265
3/64	-	268 809 404	Side panel, inner, right with window opening	1	267. 268
	19		Reinforcement for sill under double cab door make from 211 809 591 B	1	
	20	265 809 931	Corner panel, inner for cab, rear, left	1	
	-	265 809 932	Corner panel, inner for cab, rear, right	1	
	-	268 809 945	Side panel, rear, inner, left	1	267, 268
	-	265 809 946	Quarter panel, inner, right	1	265
	21	265 817 023	Rooi	1	
	22		Frame – Roof, front, left	1	
	-		Frame – Roof, front, right make from 211 817 518 A	1	
	23		Frame – Roof, rear, left make from 211 817 537	1	
	-		Frame – Roof, rear, right make from 211 817 536	1	
-	-	265 829 051 A	Dropside, left	1	
	24	265 829 052 A	Dropside, right	1	
	:				
<b>X</b> U <b>2</b> (1)					
<b>,</b>	:				
			•		

#### VW Pick-up with double cab

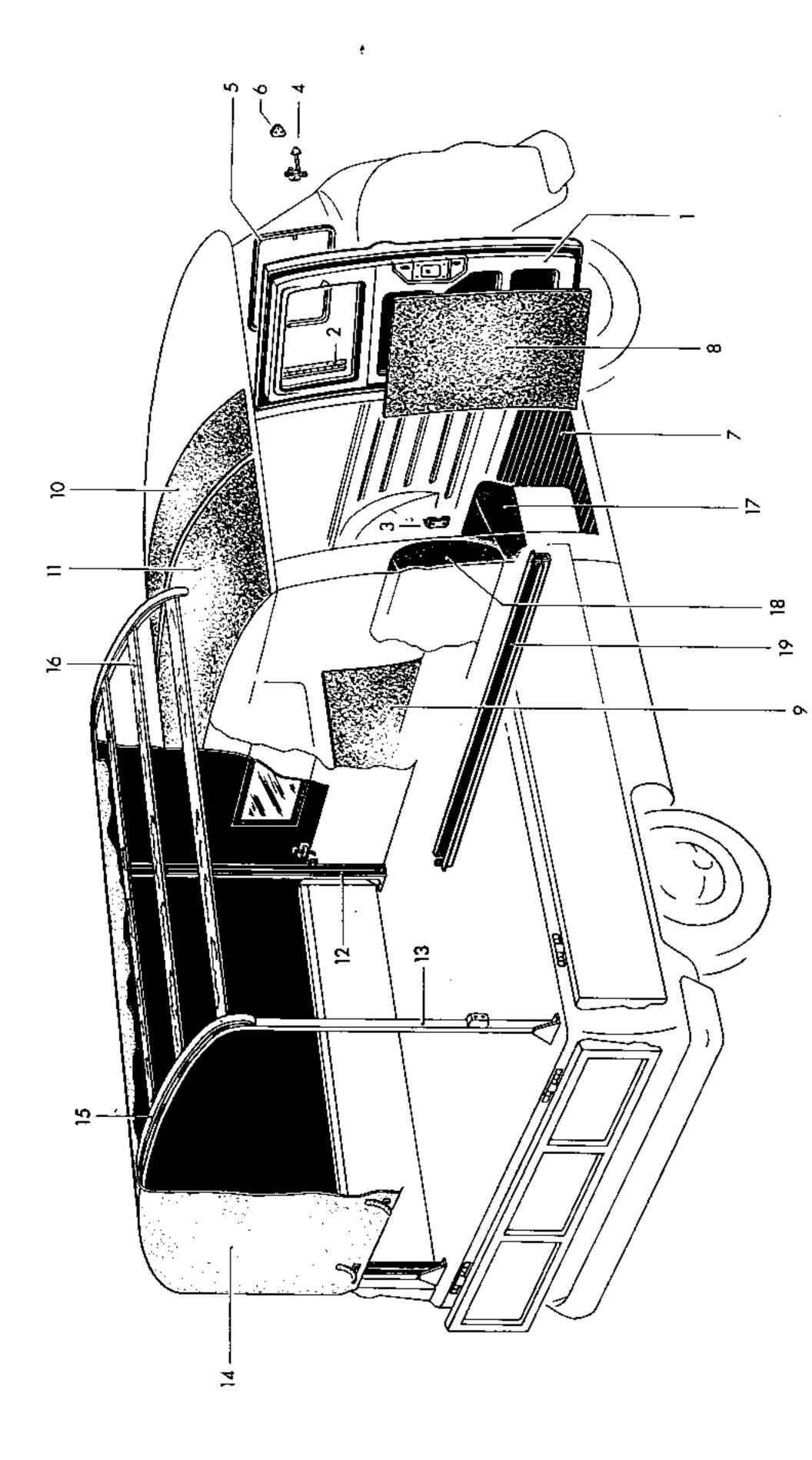
Key No.	Part No.	Description	Quan- tity	]



- A

:

-



### SPECIAL MODELS

Key No.	Part No.	t Description	Quan- tity	Type and model
-	221 841 081 A	Door – Double cab, right from Chassis No. 397 347 up to 705 619	1	265, 267, 268
-	221 841 081 C	Door – Double cab, right from Chassis No. 705 620 up to 1 019 924	1	265, 267, 268
1	221 841 081 E	Door – Double cab, right from Chassis No. 1 019 925	1	265, 267, 268
2	221 809 179	Hinge – Hinged side window	2	
3	265 841 771	Striker plate – Cab door	1	
-	221 847 081	Fastener – Side window, left and right	2	
4	221 847 081 D	Fastener – Side window, left and right	2	
-	265 847 105	Frame – Window (hinged), left and right up to Chassis No. 832732	2	
5	221 847 105 A	Frame – Window (hinged), left and right from Chassis No. 832 733	2	
6	221 847 219	Threaded plate – Fastener	2	
7	265 863 731	Floor covering – Passenger compartment	1	
8	265 867 203	Lining for cab door	1	
9	265 867 405	Lining for side panel	1	-
. 10	261 867 517	Roof lining - Cab, center	1	
. 11	265 867 521 A	Lining – Roof (rear)	1	
12	261 871 061	Hoop – Tilt, front	1	M 207
13	261 871 065	Hoop – Tilt, rear	1	M 207
14	265 871 071	Tilt	1	M 207
15	261 871 141	Auxiliary tilt hoop, front and rear	2	M 207
16	265 871 151 A	Slat, tilt hoop connecting	6	M 207
		-		

.

### VW Pick-up with double cab

5

· .

.

-

Key No.	Part No.	* Description	Quan- tity
	211 881 031 A	Seat bench in passenger compartment up to Chassis No. 1 270 002 009 grey 58 – 80	1
17	265 881 031 4/64 - 7/64 8/64 -	Seat bench in passenger compartment from Chassis No. 1 270 003 009 grey 58 - 80 307 mesh grey/grey - 83	1
18	211 881 043 11/58 - 7/64 8/64 -	Back – Seat bench in passenger compartment 009 grey 58 – 80 307 mesh grey/grey – 83	1
_	265 881 305 A	Spring cushion – Seat bench 265 881 031	1
	211 881 405 A	Cover Seat bench in passenger compartment up to Chassis No. 1 270 002 009 grey 58 - 80	1
-	211 881 405 B	Cover – Seat bench in passenger compartment from Chassis No. 1 270 003 up to 1 328 871 009 grey 58 - 80	1
-	265 881 405 <sup>6/64</sup> -	Cover – Seat bench in passenger compartment from Chassis No. 265 000 001 307 mesh grey/grey - 83	1
-	211 881 805 11/58 - 7/64	Cover–Seat bench back in passenger compartment up to Chassis No. 1 328 871 009 grey 58 – 80	1
-	265 881 805 A 8/64 -	Cover Seat bench back in passenger compartment from Chassis No. 265 000 001 307 mesh grey/grey - 83	1
-	211 881 895 A	Rubber buffer – Seat and seat back in passenger compartment	5
	265 885 253	Reinforcement for seat bench in passenger compartment up to Chassis No. 1 270 002	1
19	265 885 253 A	Reinforcement for seat bench in passenger compartment from Chassis No. 1 270 003	1

.

.

•

#### VW Pick-up with double cab

Type and model



۰.

- .

. . :

.

٠

.

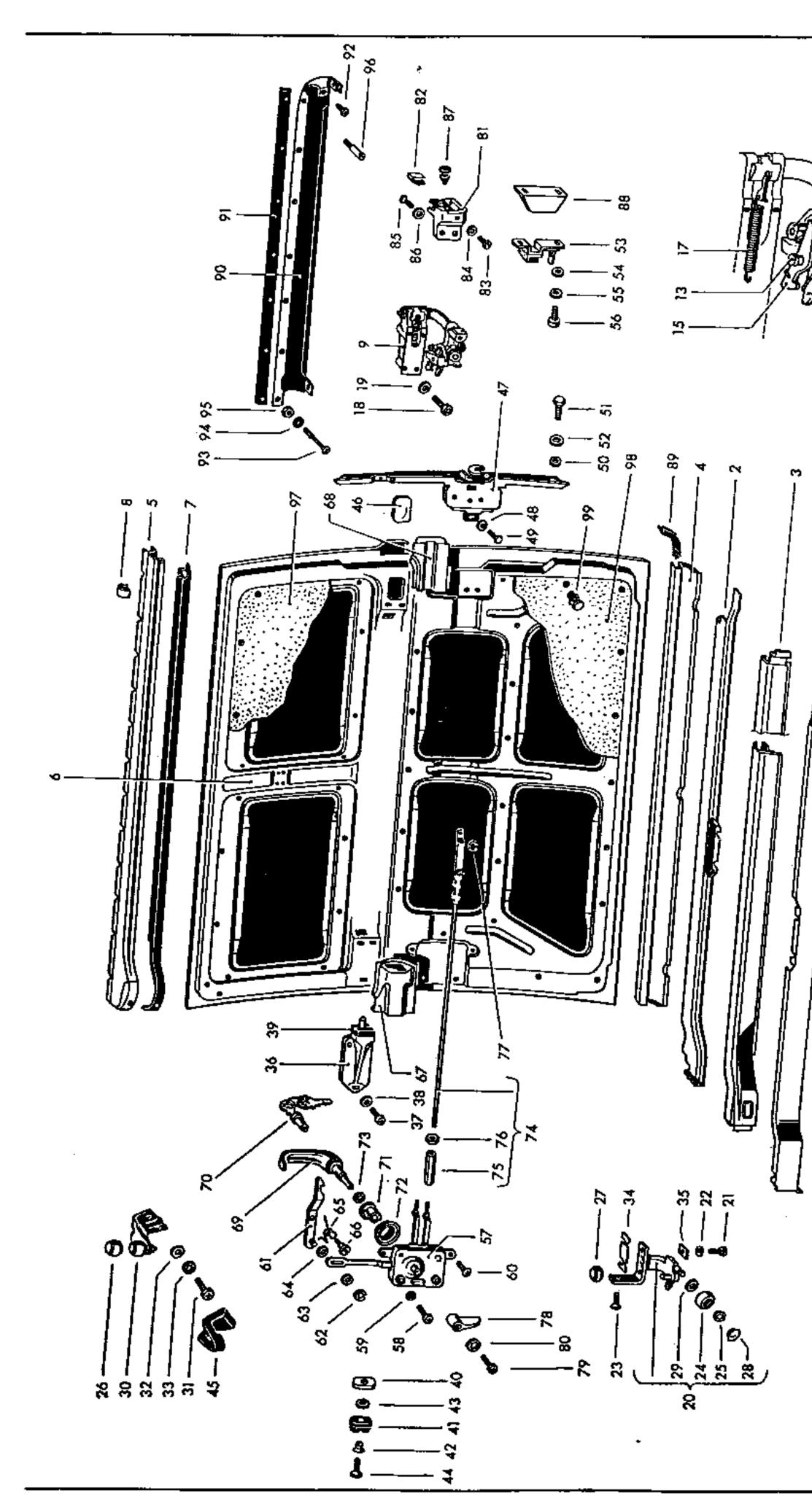
.

. • • \* 

,

.

· ·



Sliding door

### SPECIAL MODELS

	Key No.	Part No.	, Description	Quan- tity	Type and model
					<b>,</b>
©≃ ↓≃ ↓2			VW TRANSPORTER WITH SLIDING DOOR M 161/M 162/M 163/M 164/M 169 from Chassis No. 1 096 222		
	-	211 800 402 D	Body bare, prime coated	1	M 161 : 211
:	_	221 800 401 L	Body bare, prime coated	1	M 163: 221, M 169: 231
	_	241 800 401 L	Body bare, prime coaled	1	M 164: 241
	-	214 801 391	Side member, left, for floor plate, center	1	213-216, 223, 224, 228. 233, 234, 237, 238, 244
	1	211 801 392	Side member, right, for floor plate, center	1	211, 215, 216, 221, 225, 231, 235, 241
	-	214 801 395	Reinforcement – Foor plate, left	1	213-216, 223, 224, 228, 233, 234, 237, 238, 244
	2	211 801 396	Reinforcement – Floor plate, right	1	211, 215, 216, 221, 225, 231, 235, 241
	-	214 801 403 L	Floor plate, left (load compartment)	1	213-216, 223, 224, 228, 233, 234, 237, 238, 244
	-	211 801 404 A	Floor plate, right (load compartment) up to Chassis No. 215 036 650	1	211, 215, 216, 221, 225, 231, 235, 241
	_	211 801 404 F	Floor plate, right (load compartment) from Chassis No. 215 036 651 up to 215 190 000	1	211, 215, 216, 221, 225, 231, 235, 241
	_	211 801 404 L	Floor plate, right (load compartment) from Chassis No. 216 000 001	1	211, 215, 216, 221, 225 231, 235, 241
	_	214 801 671	Runner, lower	1	213-216, 223, 224, 228, 233, 234, 237, 238, 244
	3	211 801 <del>6</del> 72	Runner, lower	1	211, 215, 216, 221, 225, 231, 235, 241
	-	211 809 032 L	Side panel, right, with hinge and lock pillars	1	211
	_	221 809 032 L	Side panel, right, with hinge and lock pillars	1	221, 231
<u></u>					

-

VW Transporter with sliding door 725

.

· .

.

· .

· · · ·

.

.

## VW Transporter with sliding door

-

· .

.

.

-	Key No.	Part No.	, Description	Quan- tity	Type and n
	-	241 809 032 J	Side panel, right, with hinge and lock pillars up to Chassis No. 215 190 000	1	241
	_	241 809 032 L	Side panel, right, with hinge and lock pillars from Chassis No. 216 000 001	1	241
	-	214 809 091 A	Side panel, left with reinforcements	1	213-216
	-	224 809 091 A	Side panel, left with reinforcements	1	223, 224, 228, 2 237, 238
	-	244 809 091 A	Side panel, left with reinforcements	1	244
	-	211 809 092 A	Side panel, right with reinforcements	1	211, 215, 216
	-	221 809 092 A	Side panel, right with reinforcements	1	221, 225, 231, 2
	-	241 809 092 A	Side panel, right with reinforcements	1	241
	-	214 809 251 J	Lock pillar, left	1	213-216, 223, 224 233, 234, 237, 23
	-	211 809 252 H	Lock pillar, right	1	211, 215, 216, 22 231, 235, 241
	-	214 809 321 D	Lock pillar, rear left	1	213-216, 223, 22 233, 234, 237, 23
	-	211 809 322 F	Lock pillar, rear right		211, 215, 216, 22 231, 235, 241
	-	221 809 441 4/63 -	Cap – Side panel	×	221-228, 241, 24
	4	211 809 585 A	Sill – Sliding door	1	
	<b>-</b> .	214 809 873	Runner, center – Side panel, left		213-216, 223, <u>22</u> 233, 234, 237, 24
	-	211 809 874	Runner, center – Side panel, right		211, 215, 216, 22 231, 235, 241
	-	214 809 901	Sliding door guide – Roof frame		213-216, 223, 224 233, 234, 237, 23
	5	211 809 902	Sliding door guide Roof frame	1	211, 215, 216, 22 231, 235, 241
	-	214 843 105	Sliding door, left	1	213-216
			-		

.

.

· · · · ·

•

SPECIAL MODELS

Type and model			Key No.	Part No.	<del>t</del> Description	Quan- tity	Type and model
241							
241			-	224 843 105	Sliding door, left		223, 224, 228, 233, 234, 237, 238, 244
241			6	211 843 106	Sliding door, right	1	211, 215, 216
213-216			-	221 843 106	Sliding door, right	1	221, 225, 231, 235, 241
223, 224, 228, 233, 234, 237, 238			-	224 843 191 4/63 -	Protective strip – Roof frame	1	223, 224, 228
244			-	244 843 191 4/63 -	Protective strip – Roof frame	1	244
211, 215, 216			7	221 843 192 4/63 -	Protective strip – Roof frame	1	221, 225
221, 225, 231, 235 241			_	241 843 192 4/63 -	Protective strip - Roof frame	1	<b>24</b> 1
213-216, 223, 224, 228, 233, 234, 237, 238, 244			-	214 843 195	Protective strip – Roof frame	1	213-216,233,234,237,238
211, 215, 216, 221, 225, 231, 235, 241			-	211 843 196	Protective strip – Roof frame	1	211, 215, 216, 231, 235
213-216, 223, 224, <u>228,</u> 233, 234, 237, 238, 244			8	221 843 199	Spring – Protective strip	5	221-228
211, 215, 216, 221, 225, 231, 235, 241		,	•	241 843 203 4/63 - 7/64 8/64 -	Beading – Protective strip 466 silver beige 581 cloud white	1	241, 244
221-228, 241, 244							
			-	214 843 335	Hinge – Sliding door	1	213-216, 223, 224, 228, 233, 234, 237, 238, 244
			9	211 843 336	Hinge – Sliding door	1	211, 215, 216, 221, 225, 231, 235, 241
213-216, 223, 224, 228, 233, 234, 237, 244			10	211 843 359 B	Roller with mounting in hinge	1	
211, 215, 216, 221, 225, 231, 235, 241			-	214 843 367	Guide piece - Sliding door hinge	1	213-216, 223, 224, 228, 233, 234, 237, 238, 244
213-216, 223, 224, 228, 233, 234, 237, 238, 244			11	211 843 368	Guide piece – Sliding door hinge	1	211, 215, 216, <b>221, 225</b> , 231, 235, 241
211, 215, 216, 221, 225, 231, 235, 241			<b>–</b>	214 843 371 A	Operating cam – Hinge	1	213-216, 223, 224, 228, 233, 234, 237, 238, 244
213-216			12	211 843 371 A	Operating cam – Hinge	1	211, 215, 216, 221, 225, 231, 235, 241
·	Ú.				• •	<b>_</b>	

#### VW Transporter with sliding door

.

727

٠

•

.

.

.

· ..

•

•

.

.

#### VW Transporter with sliding door

Key No.	Part No.	Description	Quan- tity
47			
13	211 843 373	Pin – Hinge ,	1
14	211 843 377 A	Locking lever, lower Hinge	1
15	211 843 379 B	Locking lever, upper – Hinge	<b>.</b> 1
16	211 843 381 A	Return spring in hinge	2
-	211 843 395	Spring in hinge	1
17	211 843 395 A	Spring in hinge from Chassis No. 216 000 001	1
18	N 14 703 2	Screw, cheese head M 6 $ imes$ 18 DIN 912 galvanized	4
19	N 12 234 1	Spring washer B 7 DIN 137	4
	214 843 405	Roller guide, lower	1
20	211 843 406	Roller guide, lower	1
<b>2</b> 1	N 14 705 1	Screw, cheese head M 6 $ imes$ 25 DIN 912 galvanized	2
22	N 12 026 1	Lock washer 6 DIN 7980	2
23	N 14 289 2	Screw, countersunk raised head AM 8×18 DIN 7988 galvanized	1
24	211 843 419	Support roller, lower	1
25	N 12 407 1	Lock ring 7×0.8 DIN 471	1
26		no longer available	
27	211 843 425 A	Guide roller, lower	1
28	211 843 429	Dust cap - Support roller, lower	1
29	211 843 433	Dust ring – Roller guide, lower	1
	214 843 435 A	Roller guide, upper	1
30	211 843 436 A	Roller guide, upper	1
31	N 14 140 5	Screw, fillister head AM 6×15 DIN 7985 galvanized	2
32	N 11 524 1	Washer A 6.4 DIN 125	2
33	N 12 105 1	Spring washer A 6.4 DIN 6798	2
		•	

Type and model

213-216, 223, 224, 228, 233, 234, 237, 238, 244

211, 215, 216, 221, 225,

231, 235, 241

.

.



•

Ť

.

#### SPECIAL MODELS

Key No.	Part No.	Description	Quan- tity	Type and model
34	211 843 447	Spacer plate – Roller guide, lower	×	
35	211 843 449	Square washer – Roller guide, lower	2	
-	214 843 451	Locking pin		213-216, 223, 224, 228, 233, 234, 237, 238, 244
36	211 843 452 A	Locking pin		211, 215, 216, 221, 225, 231, 235, 241
37	N 14 140 5	Screw, fillister head AM 6 $ imes$ 15	3	
38	N 12 226 2	Spring washer B 6	3	
39	211 843 461	Rubber buffer – Locking pin	1	
40	211 843 467 A	Cage – Rubber buffer	1	
41	211 843 471	Buffer – Sliding door	1	
42	211 843 475	Bush – Rubber buffer	1	
-	211 843 479	Shim – Rubber buffer	×	
43	N 11 524 4	Washer A 6.4	1	
<b>4</b> 4	N 14 279 2	Screw, countersunk raised head AM 6×20	1	
-	214 843 485 4/63 - 7/64 8/64 -	Cover – Roller guide, upper 466 silver beige - 75, 80, 81 581 cloud white - 70, 71, 72, 83	1	
45	211 843 486 4/63 - 7/64 4/63 - 7/64 8/64 -	Cover – Roller guide, upper 466 silver beige – 75, 80 395 ice blue – 81 581 cloud white – 70, 71, 72, 83	1	
46	211 843 495	Cover	1	
-	214 843 603 A	Central lock		213-216, 223, 224, 228, 233, 234, 237, 238, 244
47	211 843 604 A	Central lock		211, 215, 216, 221, 225, 231, 235, 241
48	211 805 243	Spring washer	1	

100

213-216, 223, 224, 228, 233, 234, 237, 238, 244 211, 215, 216, 221, 225, 231, 235, 241

Tvn 9.77

#### VW Transporter with sliding door

729

•

•

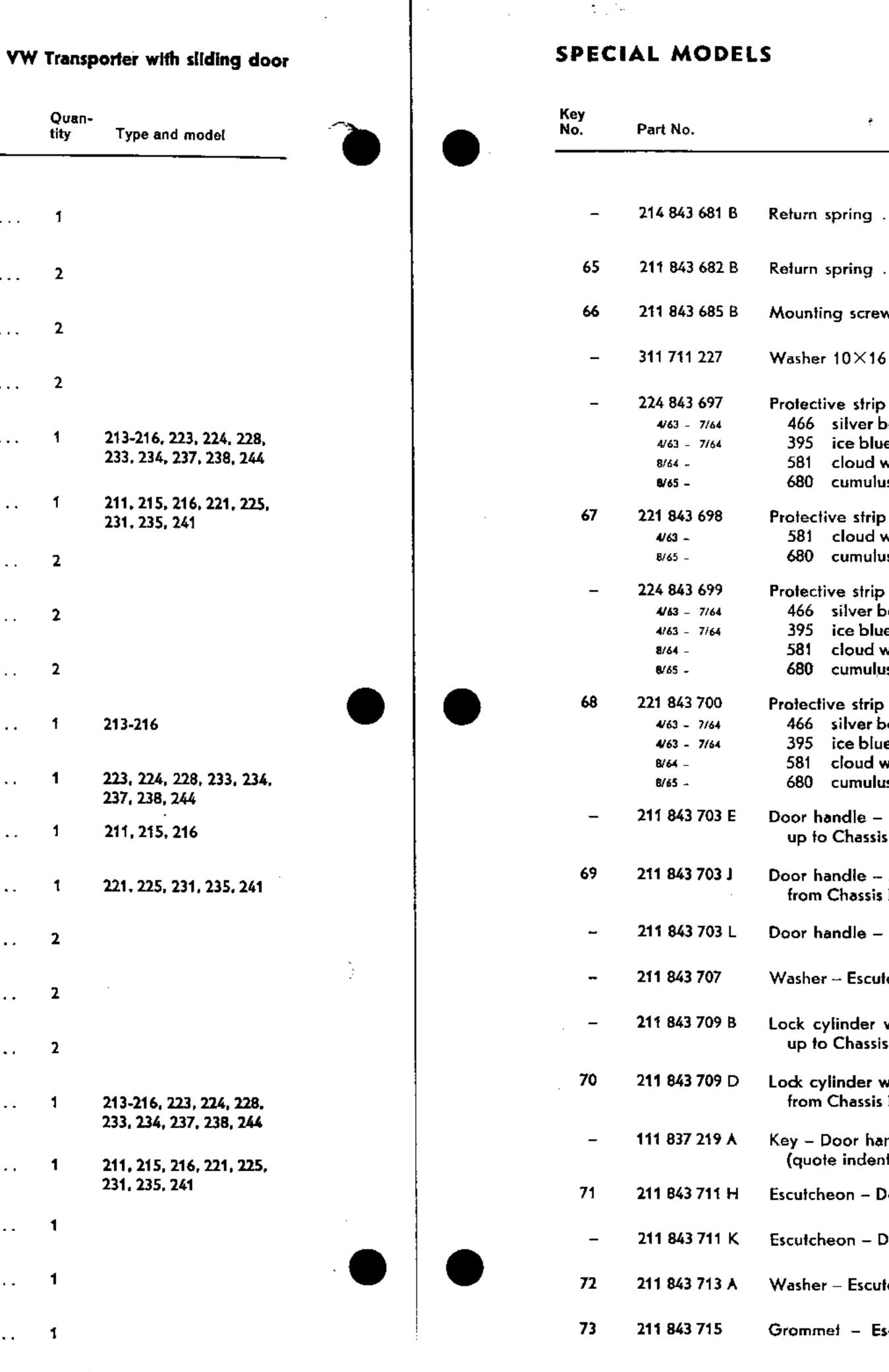
•

•

.

.

Key No.	Part No.	Description	Quan tity
49	N 10 212 3	Bolf, hex. head M 6×12	1
50	N 12 008 2	Lock washer B 8	2
51	N 10 240 4	Bolf, hex. head M 8×20	2
52	N 11 526 2	Washer B 8.4	2
-	214 843 635 A	Striker plate – Central Jock	1
53	211 843 636 A	Striker plate – Central lock	1
54	N 11 558 1	Washer B 8.4	2
55	N 12 008 2	Lock washer B 8	2
56	N 14 709 1	Screw, cheese head M 8 $ imes$ 22	2
-	214 843 653 🗚	Remote control – Door lock	1
-	214 843 653 C	Remote control – Door lock	1
-	211 843 654 A	Remote control - Door lock	1
57	211 843 654 C	Remote control – Door lock	1
58	N 14 141 2	Screw, fillister head AM 6×18	2
59	N 12 006 2	Lock washer B 6	2
<b>6</b> 0	N 14 228 1	Screw, countersunk head AM 6×12	2
-	214 843 671 B	Retaining hook – Door	1
61	211 843 672 B	Retaining hook – Door	1
62	N 12 435 1	Spring washer 5	1
63	N 12 234 1	Spring washer B 7	1
64	N 11 652 1	Washer 7	1



### VW Transporter with sliding door 731

Description	Quan- tity	Type and model
	1	213-216, 223, 224, 228, 233, 234, 237, 238, 244
••••••••••••••••••••••••••••••••••••••	1	211, 215, 216, 221, 2 <b>25,</b> 231, 235, 241
ew – Retaining hook	1	,,,
6 – Mounting screw	1	
p front – Sliding door beige – 75, 80 ue – 81	1	223, 224, 2 <b>28, 244</b>
white - 70, 71, 83 us white - 72		
p front Sliding door white - 70, 71, 75, 80, 81, 83 us white - 72	1	221, 225, 241
p rear – Sliding door beige – 75, 60 ue – 81	1	223, 224, 228, 244
white - 70, 71, 83 us white - 72		
p rear – Sliding door beige – 75, 80 ue – 81 white – 70, 71, 83 us white – 72	1	221, 225, 241
– Sliding door is No. 216 190 000	1	
- Sliding door s No. 217 000 001	1	
– Sliding door	1	M 145: 211
utcheon 211 843 711 E	1	M 145: 211
with keys is No. 216 190 000	1	
with keys s No. 217 000 001	1	
andle profile T and L	2	
Door handle 211 843 703 E/J	1	
Door handle 211 843 703 G/L	1	M 145: 211
utcheon	1	
scutcheon	1	,
-		

•

. .

17

•

.

•

•

.

•

-

.

lo.	Part No.	t Description	Quan- tity Type and model		Key No.	Part No.	e Description	Quan- tity	Type and model
74	211 843 719 A	Pull rod – Remote control	2		94	N 12 104 2	Lock washer A 5.3	1	
'5	211 843 727	Threaded sleeve – Pull rod	2		95	N 11 005 2	Nut, hex. M 5	1	
76	211 843 737	Nut, hex. M 5.5×0.75	2						
77	N 12 436 2	Lock washer 6 DIN 6799 galvanized	2		96	221 843 815	Screw (shouldered) – Cover	5	221-228, 241, 244
78	211 843 735	Lever – Sliding door	1 211-216		_	221 809 441	Cap – Side panel	×	221-228, 241, 244
-	211 843 641	Door handle, inner	1 221-244			4/63 -	581 cloud white		
79	N 14 130 1	Screw, fillister head AM 5×11 DIN 7985 galvanized	1		-	211 853 611 A	Rubber – Cover	6	
80	N 12 126 1	Shake-proof washer 1 5.3 DIN 6797	1		-	N 11 523 3	Washer A 5.3	6	
-	214 843 741 A	Retainer up to Chassis No. 217 073 696	1 213-216, 223, 224, 228, 233, 234, 237, 238, 244		<del>-</del> `	221 845 305 C	Glass – Window in sliding door	1	221-244
-	214 843 741 C	Retainer from Chassis No. 217 073 697	233, 234, 237, 238, 244		-	221 847 105 B	Frame for hinged window in sliding door	1	221-244
- 81	211 843 742 A 211 843 742 C	Retainer up to Chassis No. 217 073 696	231, 235, 241		-	224 847 085 A	Fastener – Sliding door window	1	223, 224, 228, 233, 234, 237, 238, 244
01	211 043 /42 🤇	Retainer from Chassis No. 217 073 697	1 211, 215, 216, 221, 225, 231, 235, 241		_	221 847 086 C	Fastener – Sliding door window	4	221, 225, 231, 235, 241
<b>8</b> 2	211 843 747	Clip – Retainer up to Chassis No. 215 052 000	1		_ _	221 847 000 C	Rubber packing - Sliding door window		221-244
83	N 14 140 5	Screw, fillister head AM 6 $ imes$ 15 DIN 7985 galvanized	1		·				
84	N 12 226 2	Spring washer B 6 DIN 137 galvanized	1		-	221 853 073 A	Molding, upper – Sliding door trim panel	1	221-228, 241, 244
-	N <b>14 277</b> 1	Screw, countersunk raised head AM 6×15 DIN 7988 galvanized	2		-	221 853 077 A	Molding, lower – Sliding door trim panel	1	221-228, 241, 244
85	N 10 240 2	Bolt, hex. head M 8 $ imes$ 20 DIN 933 galvanized $\ldots$	2		-	244 853 531	Molding – Sliding door	. 1	244
_	N 12 128 2	Shake-proof washer V 6.4 DIN 6797 galvanized	2					_	<b></b>
86	N 12 241 2	Spring washer B 8×15 DIN 137 galvanized	2	}	-	241 853 532	Molding – Sliding door	1	241
87	211 843 749	Rubber buffer Retainer	1		-	244 853 535	Molding – Side panel part, left	1	244
88	221 843 781		1 004 000 074 077		•	7/4 653 534			<b>•</b> //
-		Cover – Central lock striker plate			-	241 853 536	Molding – Side panel part, right	1	241
<b>8</b> 9 <sup>°</sup>	211 843 791	Weatherstrip - Sliding door	1		-	241 853 545	Molding Comer panel (sliding door side)	1	241, 244
-	<b>214 843 795</b>	Cover – Center runner	1 213-216, 223, 224, 228, 233, 234, 237, 238, 244		-	N 13 792 3	Tubular rivet 4×0.4×7	×	241, 244
90	211 843 796	Gover – Center runner	1 211, 215, 216, 221, 225,						
91	211 843 799 A	Seal – Cover	231, 235, 241 1		-	111 837 637	Washer	<b>. x</b>	241. 244
92	N 14 130 1	Screw, fillister head AM 5×11 DIN 7985	6 211-216, 231-238		-	<b>224 867 0</b> 27 4/63 - 7/64	Trim panel, lower – Sliding door	. 1	223, 224, 228, 244
93	N 14 272 1	Screw, countersunk raised head BM 5×60 DIN 7988 galvanized	1			8/64 - 8/65 - 8/65 -	307 mesh grey/grey - 83 492 aeropapyrus white/steel - 72 493 aerobalearic/sienna beige - 71		
		-		_		₩65 -	494 mesh platinum/platinum silver – 70 -		

.

# 

#### VW Transporter with sliding door

### SPECIAL MODELS

### VW Transporter with silding door $73^3$

•

EC	AL MODEL		Transpo
Key No.	Part No.	Description	Quan- tity
-	221 867 028 4/63 - 7/64 8/64 - 8/65 - 8/65 -	Trim panel, lower – Sliding door 291 phosphor/como green – 81 307 mesh grey/grey – 83 492 aeropapyrus white/steel - 72 493 aerobalearic/sienna beige – 71	1
	8/65 -	494 mesh platinum/platinum silver - 70	
97	211 867 201	Trim panel, upper – Sliding door	2
-	214 867 203	Trim panel, lower - Sliding door	1
98	211 867 204	Trim panel, lower - Sliding door	1
-	221 867 499 C	Lining – Roof, side panel and sliding door from Chassis No. 1 144 282 up to 225 035 227	1
	8/63 - 9/64	581 cloud white	
-	223 867 499 C 8/63 - 9/64	Lining – Roof, side panel and sliding door from Chassis No. 1 144 282 up to 225 035 227 581 cloud white	1
-	225 867 499 B	Lining – Roof, side panel, sliding door and sliding roof from Chassis No. 1 144 282	1
	B/63 — 9/64	581 cloud white	
	221 867 501 K 4/63 -	Lining – Roof (leatherette)	1
-	223 867 501 F 4/63 -	Lining – Roof (leatherette)	1
-	225 867 505 D 4/63 -	Lining – Roof (front and sides) (leatherette) 581 cloud white	1
-	228 867 505 D 4/63 -	Lining – Roof (front and sides) (leatherette) 581 cloud white	1

Lining -- Roof (front and sides) (leatherette) ..... 1 241 867 505 D \_ 581 cloud white - 70, 71, 75, 80, 81, 83 4/63 -680 cumulus white - 72 8/65 -

Lining – Roof (front and sides) (leatherette) ..... 1 244 581 cloud white - 70, 71, 75, 80, 81, 83 244 867 505 D -4/63 -680 cumulus white - 72 8/65 -

211 867 615 A Clip -- Trim panel ..... 99 -

#### VW Transporter with sliding door

Type and model

221, 225, 241

211-216 213-216, 233, 234, 237, 238 211, 215, 216, 231, 235 221

223, 224

225

221

223, 224

225

228

241

-

40 211-216, 231-238

221-228, 241, 244

Ť.

٠,

-.

.

.

:

.

1.1

. 2 •

.

è.

•

-.

.

4

.

•

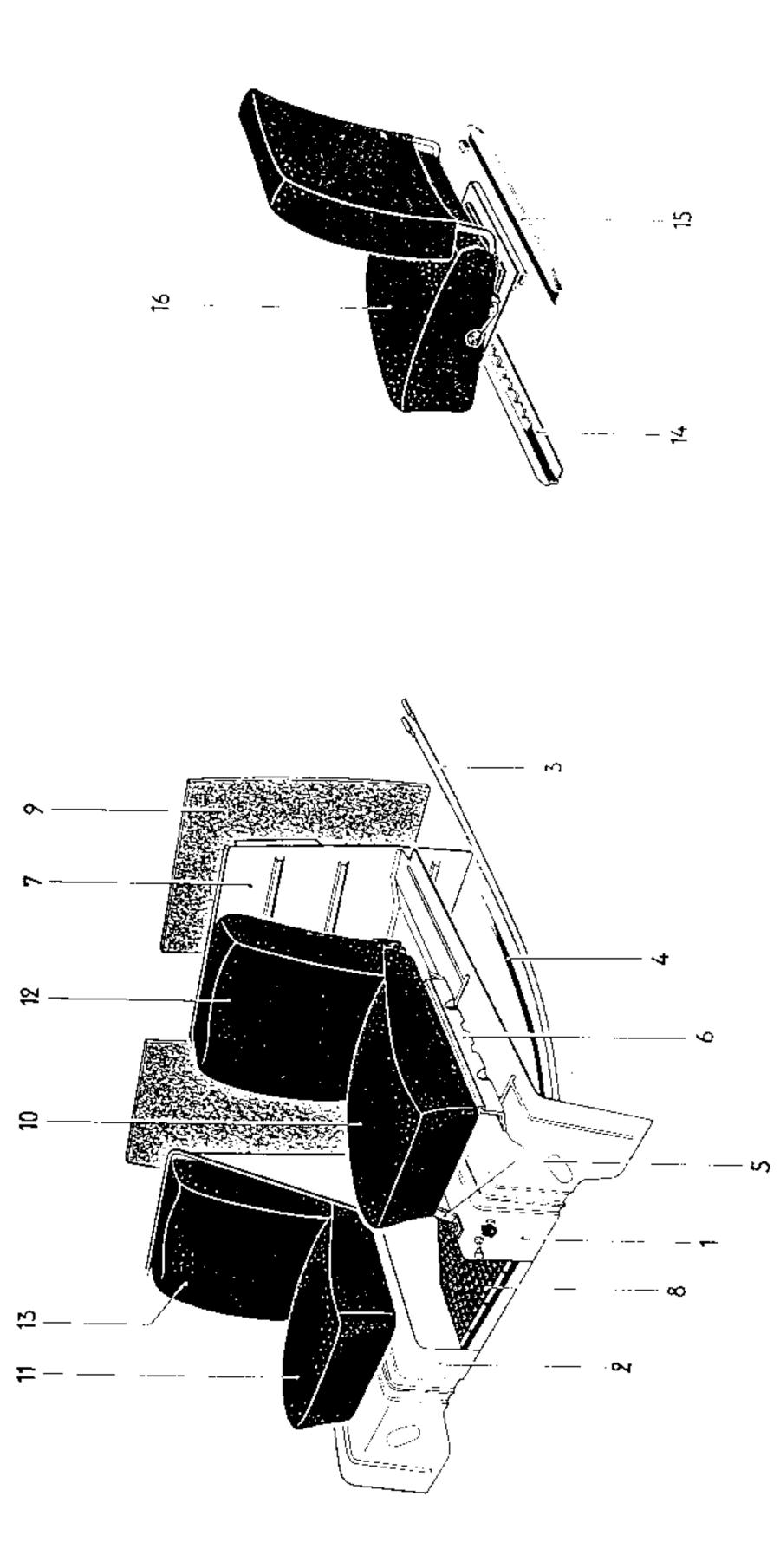
. . . .

. . · • -.

. -• .

- ... -

÷



-

at as swivel seaf	SPECI	AL MODEL	, S -		Divided cab partitio
	Key No.	Part No.	<ul> <li>Description</li> </ul>	Quan- tity	Type and model
					•
			DIVIDED CAB PARTITION M 80/M 81 M 163/M 184		
	_	211 703 595	Support for driver's seat (LHD)	1	
	· 1	211 703 595 🗚	Support for driver's seat (LHD) from Chassis No. 971 550	1	M 80, M 81
	2	211 703 600	Support for passenger's seat (LHD)	1	M 80, M 81
	-	214 703 600	Support for driver's seat (RHD)	1	M 183, M 184
	3	211 <b>711 62</b> 9 C	Cable – Heating control (length 5750 mm)	1	
	4	211 711 705 🗚	Bowden cable – Fuel tap (length 2815 mm)	1	
	5	211 801 240	Lower runner, right for driver's seat	1	M 80, M 81
	6	211 801 239 B	Lower runner, leff for driver's seat	1	M 80, M 81
	7	211 801 505 A	Partition, left (LHD) up to Chassis No. 767 800	1	M 80, M 81
	-	211 801 505 C	Partition, left (LHD) from Chassis No. 767 801	1	M 80, M 81
	-	214 801 505 A	Partition, left (RHD)	1	
	_	211 801 506 A	Partition, right (LHD)	1	
	-	214 801 506 A	Partition, right (RHD)	1	
735 226 20 1		211 809 173 D	Side panel upper part, left	1	
Kuan	_	211 809 174 B	Side panel upper part, right	1	
rinted in Ger	_	211 809 174 D	Side panel upper part, right from Chassis No. 705 620	1	
	8	211 863 781	Floor mat for passage	1	
	-	241 867 707 A 3/61 - 4/61	Lining – Partition, left (LHD) up to Chassis No. 767 800 291 phosphor/como green	1	M 81

137

.

.

Кәу							Į I			·····
lo.	Part No.	Description	Quan- tity	Type and model		Key No.	Part No.	Description	Quan- tity	Туре
9	241 867 707 B 8/64 - 8/65 - 8/65 -	from Chassis No. 767 801 307 mesh grey/grey - 83 492 aeropapyrus white/steel - 72	1	M 81		-	214 881 074 A 8/57 - 7/64 8/64 -	Backrest – Passenger's seaf (RHD) 009 grey 58 - 80 307 mesh grey/grey - 83	1	M 183
	8/65 -	493 aerobalearic/sienna beige – 71 494 mesh plafinum/plafinum silver – 70				-	221 881 071 B	Driver's seat (LHD) (sliding seat) up to Chassis No. 971 549	1	M 81
-	241 867 708 ▲ 4/61 - 7/64 8/64 - 8/65 -	Lining – Partition, right (LHD) 292 silver beige/basalt grey - 75, 80 307 mesh grey/grey - 83 492 aeropapyrus white/steel - 72	1	M 81			3/61 - 7/62 3/61 - 7/62 3/61 - 7/62	388 como green - 81 467 basalt grey - 80 292 silver beige/basalt grey - 75		
	8/65 - 8/65 -	493 aerobalearic/sienna beige – 72 494 mesh platinum/platinum silver – 70				-	221 881 031 E 8/62 - 7/64	Driver's seat from Chassis No. 971 550 388 como green - 81	1	M 81
0	211 881 071 B 8/57 - 7/62	Driver's seat (LHD) (sliding seat) up to Chassis No. 971 549 009 grey 58 - 80	1	M 80			8/62 - 7/64 8/62 - 7/64 8/64 - 8/65 - 8/65 -	<ul> <li>467 basalt grey - 80</li> <li>292 silver beige/basalt grey - 75</li> <li>307 mesh grey/grey - 83</li> <li>492 aeropapyrus white/steel - 72</li> <li>493 aerobalearic/sienna beige - 71</li> </ul>		
	211 881 031 C	Driver's seat (LHD) (sliding seat) from Chassis No. 971 550 009 grey 58 - 80 307 mesh grey/grey - 83	1	M 80		-	8/65 - 224 881 071 B 8/64 -	494 mesh platinum/platinum silver - 70 Driver's seat (RHD) 307 mesh grey/grey - 83	1	M 184
-	214 881 071 B 8/57 - 7/64	Driver's seaf (RHD)	1	M 183			8/65 - 8/65 - 8/65 -	<ul> <li>492 aeropapyrus white/steel - 72</li> <li>493 aerobalearic/sienna beige - 71</li> <li>494 mesh platinum/platinum silver - 70</li> </ul>		
E	8/64 - 211 881 072 C	307 mesh grey/grey - 83 Passenger's seat (LHD)	1	M 80		-	221 881 072 C 8/64 8/65 -	Passenger's seat (LHD) 307 mesh grey/grey - 83 492 aeropapyrus white/steel - 72	1	M 81
	8/57 - 7/64 8/64 -	009 grey 58 - 80 307 mesh grey/grey - 83					8/65 - 8/65 -	493 aerobalearic/sienna beige – 71 494 mesh platinum/platinum silver – 70		
-	214 881 072 B 8/57 - 7/64 8/64 -	Passenger's seat (RHD) 009 grey 58 - 80 307 mesh grey/grey - 83	1	M 183		-	224 881 072 B 3/61 - 7/64 3/61 - 7/64 3/61 - 7/64 8/64 -	Passenger's seat (RHD) 388 como green - 81 467 basalt grey - 80 292 silver beige/basalt grey - 75 307 mesh grey/grey - 83	1	M 184
	211 881 073 A 8/57 - 7/64	Backrest – Driver's seaf up to Chassis No. 971 549 009 grey 58 - 80	1	M 80	유 옷		8/65 - 8/65 - 8/65 -	492 aeropapyrus white/steel - 72 493 aerobalearic/sienna beige - 71 494 mesh platinum/platinum silver - 70		
	211 881 041 B 8/62 - 7/64	Backrest – Driver's seaf from Chassis No. 971 550 009 grey 58 - 80	1	M 80	SEL Ku	-	221 881 073 A 3/61 - 7/62	Backrest – Driver's seat 221 881 071 B up to Chassis No. 971 549 388 como green – ai	1	M 81
	B/64 -	307 mesh grey/grey - 83			in Germa		3/61 - 7/62 3/61 - 7/62	467 basalt grey - 80 292 silver beige/basalt grey - 75		
	214 881 073 A 8/57 - 7/64 8/64 -	Backrest Drivers seaf (RHD) 009 grey 58 - 80 307 mesh grey/grey - 83	1	M 183	Printed	-	221 881 073 A 3/61 - 7/64 3/61 - 7/64 3/61 - 7/64	Backrest Driver's seat (RHD) 388 como green - 81 467 basalt grey - 80 292 silver beige/basalt grey - 75	1	M 184
	211 881 074 A 8/57 - 7/64 8/64 -	Backrest – Passenger's seat (LHD) 009 grey 58 - 80 307 mesh grey/grey - 83	1	M 80			8/64 - 8/65 - 8/65 - 8/65 -	307 mesh grey/grey - 83 492 aeropapyrus white/steel - 72 493 aerobalearic/sienna beige - 71 494 mesh platinum/platinum silver - 70		

. .

.

-

•

.

\*\*\* - \*\* \*\*\* \*\*\*

739

- -

•

.

Key No.	Part No.	- Description	Quan- tity
-	221 881 041 ℃ 8/62 7/64 8/62 7/64 8/62 7/64 8/64 - 8/65 -	Backrest – Driver's seat from Chassis No. 971 550 388 como green - 81 467 basalf grey - 80 292 silver beige/basalf grey - 75 307 mesh grey/grey - 83 492 aeropapyrus white/steet - 72	1
-	8/65 - 8/65 - 221 881 074 A 8/64 - 8/65 - 8/65 -	<ul> <li>493 aerobałearic/sienna beige - 71</li> <li>494 mesh platinum/platinum silver - 70</li> <li>Backrest - Passenger's seat (LHD)</li></ul>	1
_	B/65 - <b>224 881 074 A</b> 3/61 - 7/64 3/61 - 7/64 B/64 -	<ul> <li>494 mesh platinum/platinum silver - 70</li> <li>Backrest - Passenger's seat (RHD)</li></ul>	1
	8/65 8/65	492 aeropapyrus white/steel72 7493 aerobalearic/sienna beige - 71 494 mesh platinum/platinum silver - 70	

#### Divided cab partition SPECIAL MODELS Type and model ्रि Key No. -Part No. M 81 DRIVE from Chase . 14 211 703 661 Lower runner 214 703 661 Lower runner — M 81 15 211 703 665 Lower runner 214 703 665 Lower runner \_ M 184 16 no longer avail VW PIC 261 801 095 A Extension --261 801 096 A Extension 261 809 665 -Cover for 261 827 401 Spring – E \_ from Cha - 113 853 615 Rubber sea 261 829 055 A Tailboard -261 829 453 A Hook front -261 829 454 A Hook front -- 261 857 509 Rear view . - 261 857 511 Rear view 261 953 021 Direction up to Ch ×

# Driver's seat as swivel seat VW Pick-up with extended platform 74(

-

Description	Quan- tity	Type and model
<b>ER'S SEAT AS SWIVEL SEAT</b> Assis No. 423 157 up to 1 328 271		M 199: 211, 213, 214
with ratchet (LHD)	1	
with ratchet (RHD)	1	
without ratchet (LHD)	1	
without ratchet (RHD)	1	
ilable		
ICK-UP WITH EXTENDED PLATFORM from Chassis No. 400 552		M 200: 261-264
for loading platform, left	1	
for loading platform, right	1	
r indicator slot	2	
Engine compartment lid an side panel l hassis No. 1 222 026	id 2	
eal – Cover	2	
	1	
nt – Dropside, left	1	
nt – Dropside, right	1	
v mirror, outside (driver's side)	1	
v mirror, oufside (passenger's side)`	1	
indicator Chassis No. 614 455	. 2	

Key No.	Part No.	Description	Quan- tity

#### YW PICK-UP WITH ENLARGED WOODEN PLATFORM

from Chassis No. 400 397

-	261 800 231	Wooden platform	1
-	261 800 237	Dropside	2
-	261 800 237 A	Dropside	2
-	261 800 239	Tailboard up to Chassis No. 266 078 578	1
-	261 800 239 A	Tailboard from Chassis No. 266 078 579	1
-	261 800 241 B	Front board for wooden platform	1
-	261 800 243	Floor for wooden platform	1
-	261 800 243 A	Floor for wooden platform from Chassis No. 266 078 579	1

•

•

.

1999 - 1999 - 1999 - 1999 - 1999 - 1999 - 1999 - 1999 - 1999 - 1999 - 1999 - 1999 - 1999 - 1999 - 1999 - 1999 -

### VW Pick-up with enlarged wooden platform

#### Type and model

#### M 201: 261-264

.

2

• .

• • •

.

.

•

•

.

.

. . .

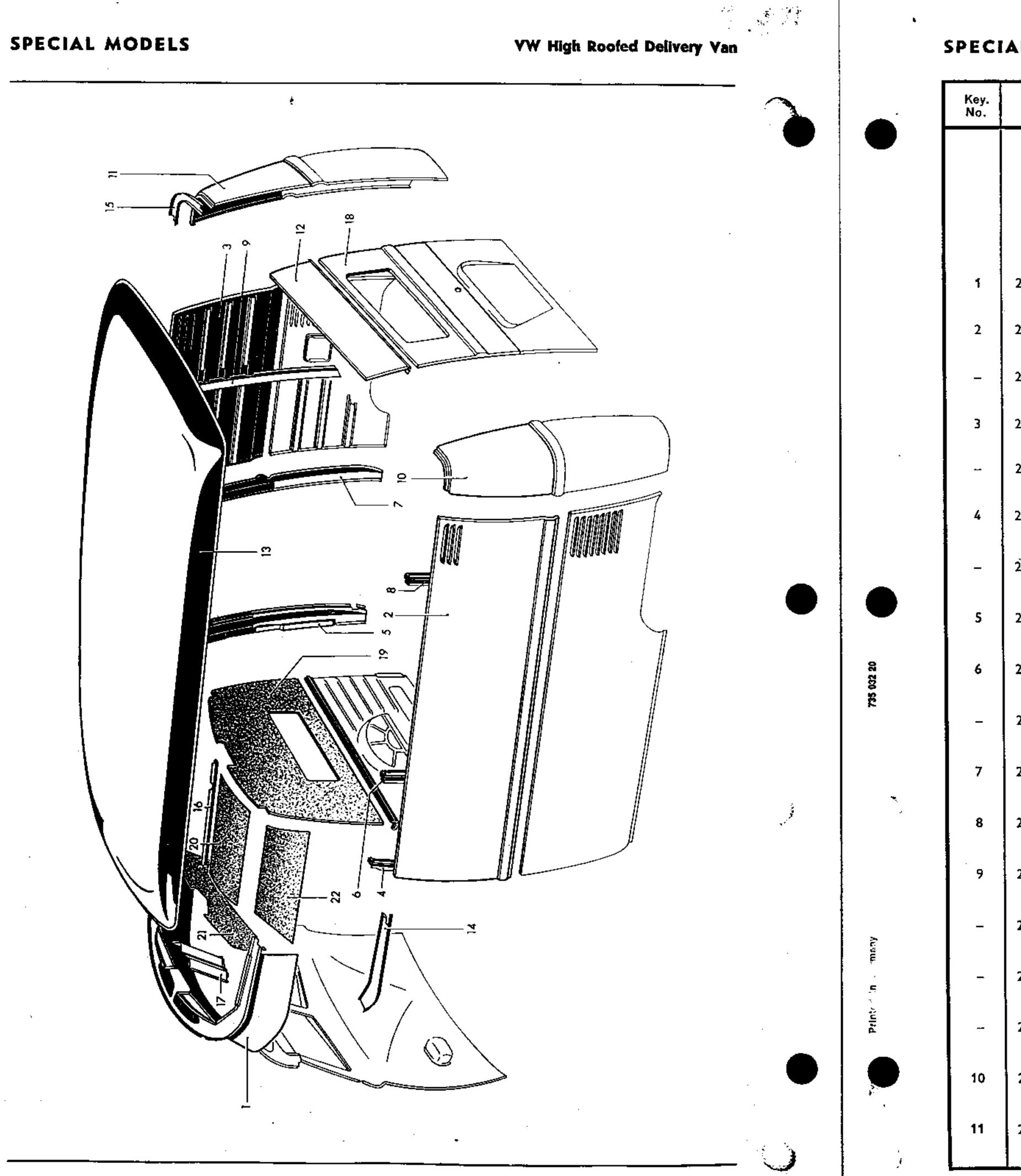
. ' . • .

. -1.

-

A 1977

.



### SPECIAL MODELS

Key. No.	Part No.	* Description	Quan- tity	Type and model
		VW HIGH ROOFED DELIVERY VAN M 221/M 222		
1	211 805 043	Front panel extension	1	
2	211 809 173 E	Side panel upper part, left	1	211 M 222
-	214 809 173 F	Side panel upper part, left	1	213, 214 M 221/M 222
3	211 809 174 E	Side panel upper part, right	1	211 M 222; 213, 214 M 221
	214 809 174 E	Side panel upper part, right	1	213, 214 M 222
4	211 809 251 A	Lock pillar, left	1	211 M 222
_	214 809 251 D	Lock pillar, left	1	213, 214 M 221/M 222
5	211 809 252 C	Lock pillar, right	1	
6	211 809 311 C	Reinforcement pillar front – Side panel	2	
_	214 809 321 B	Hinge pillar – Door wing	1	213, 214 M 221/M 222
7	211 809 322 D	Hinge piller - Door wing	1	211 M 222
8	211 809 341 C	Reinforcement pillar rear – Side panel, left	1	
9	211 809 342 C	Reinforcement pillar rear – Side panel, right	1	
-	214 809 416	Frame channel, front	1	213, 214 M 221
_	214 809 424	Frame channel, rear	1	213, 214 M 221
	214 809 430	Frame channel, lower	1	213, 214 M 221
10	211 813 851	Rear panel corner part, upper left	1	
11	211 813 852	Rear panel corner part, upper right	1	

#### VW High Roofed Delivery Van

745

•

-1

•

:

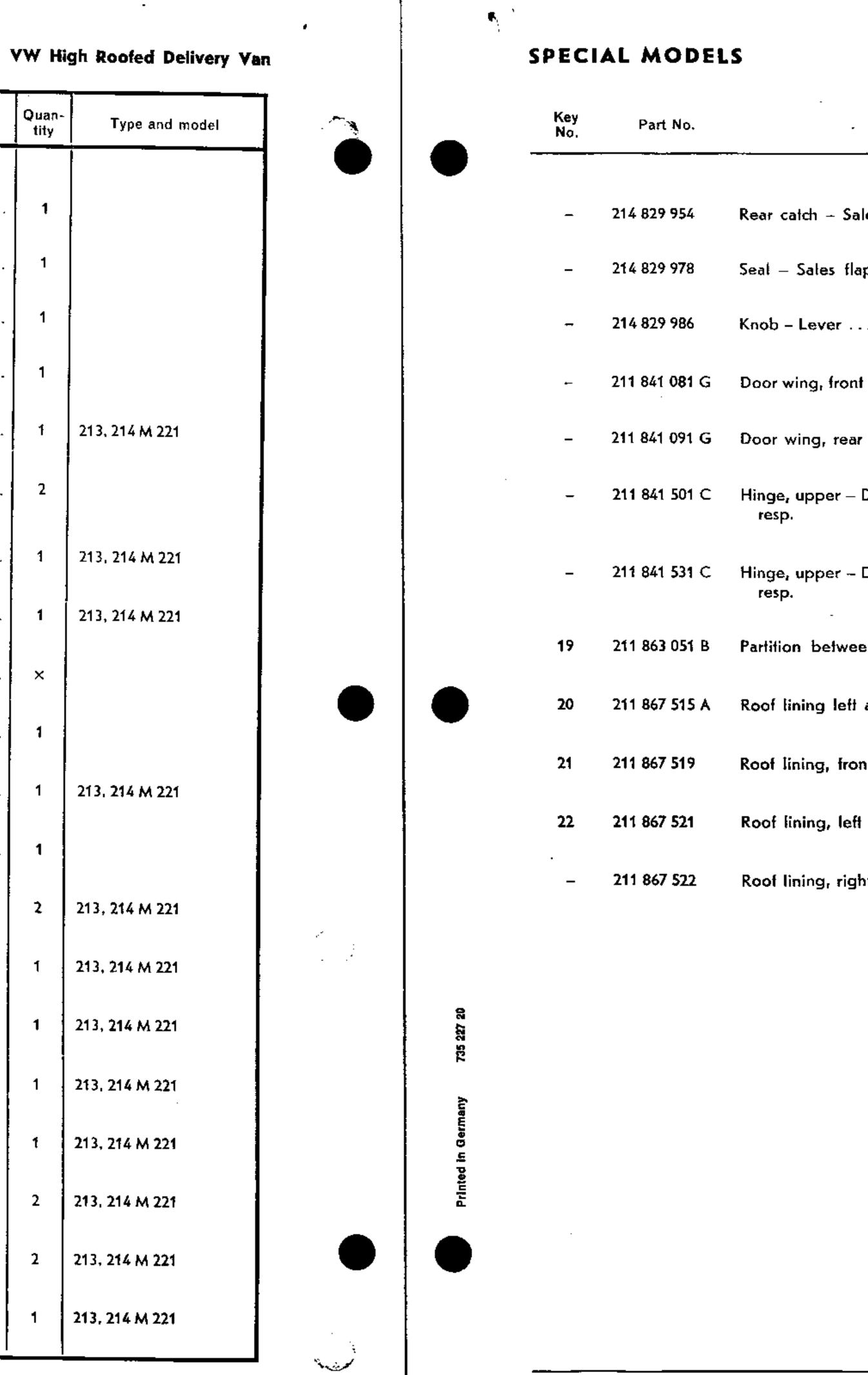
.

۰.

-

IAL	MODE	:L\$			
<u> </u>	······	1	<u> </u>		
				_	

Key No.	Part No.	Description	Quan- tity	
42	244 042 050			
12	211 813 859	Rear panel upper part	1	
13	211 817 021 B	Roof with air duct	1	
14	211 817 519 B	Roof frame, lower front left	1	
-	211 817 520 B	Roof frame, lower front right	1	
-	214 817 538	Roof frame, center with frame channel	1	213
15		Frame corner, rear – Roof make from 211 817 573	2	
-	214 817 616	Drip rail	1	213
-	214 817 624	Seal for drip rail	1	213
16	211 817 685	Retaining rail – Roof lining	×	
17	211 817 709	Extension – Air duct	1	
-	214 829 042	Sales flap	1	213,
18	211 829 105 D	Rear panel lid	1	
-	214 829 884	Hinge	2	213,
-	214 829 906	Lever lower, front	1	213,
-	214 829 908	Lever lower, rear	1	213,
-	214 829 930	Lever upper, front	1	213,
-	214 829 932	Lever upper, rear	1	<b>2</b> 13,
-	214 829 946	Special screw - Lever	2	213,
~	214 829 950	Spring – Sales flap	2	213,
-	214 829 952	Spring – Sales flap	1	213,



Turn 2 97/87

#### VW High Roofed Delivery Van

-

Description	Quan- tity	Type and model	- 747
ales flap	1	213, 214 M 221	
ap	1	213, 214 M 221	
	2	213, 214 M 221	
at right and rear left resp	1		
r right and front left resp	1		
Door wing, front right and rear left	1		
Door wing, rear right and front left	1		
en cab and loading compartment	1		
and right for cab	2		
ont Cab	1		
ft side Cab	1	-	
jht side – Cab	1		

.

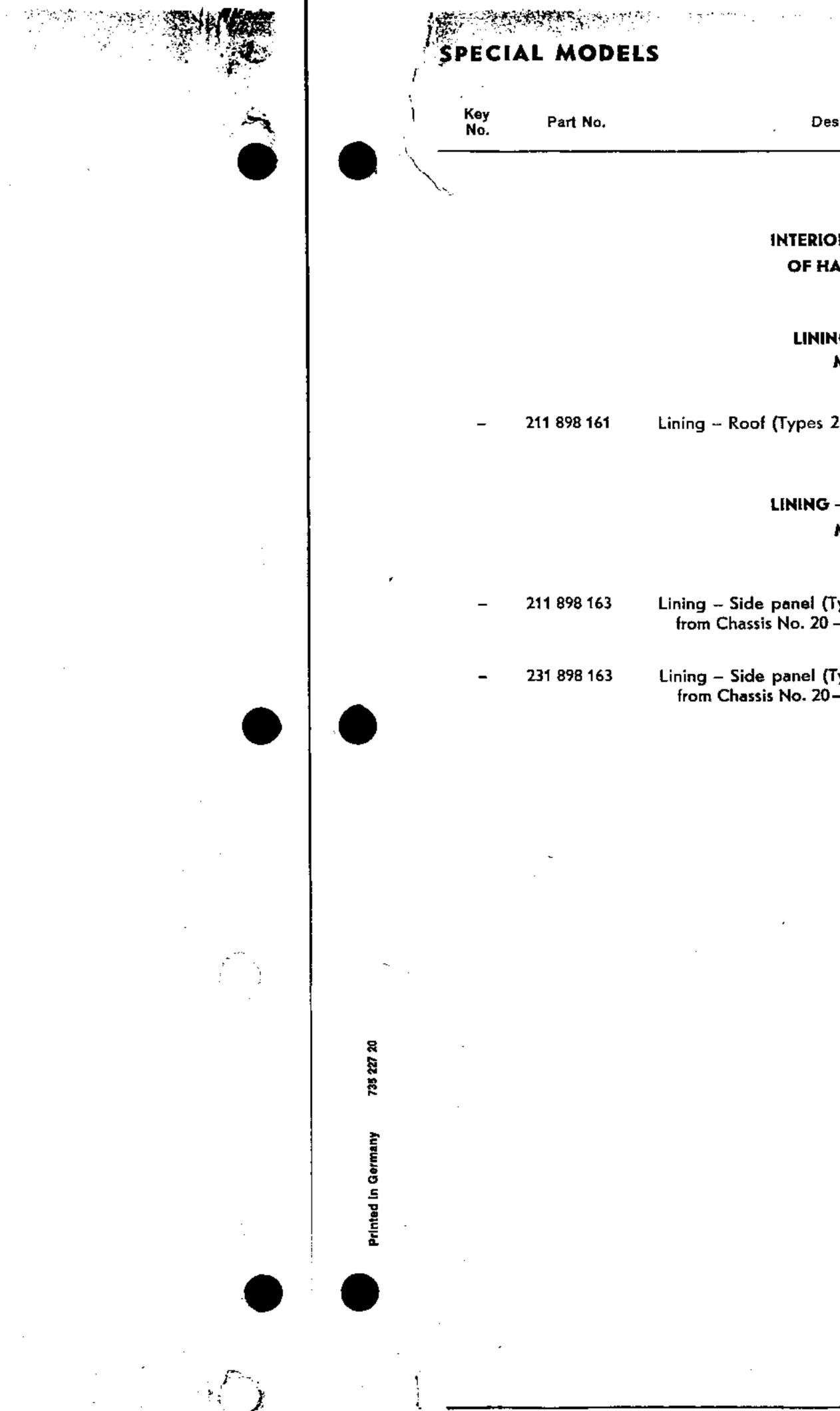


. \*

-

+

.



#### Interior trimming of hardboard

•

Description	Quan- tity	Type and model	a 1 9
	<b>,</b>		- 74 (
INTERIOR TRIMMING OF HARDBOARD			
LINING – ROOF M 503			
(Types 211-261, 231-234)	1		

#### LINING - SIDE PANEL

M 502

Lining - Side panel (Type 211) ..... 1 from Chassis No. 20 - 117 902

Lining – Side panel (Types 231, 235) ..... 1 from Chassis No. 20–117 902